


This is George. He can help a lot.




George can sing. He is funny.



He can see the paints.




Mix, mix, mix a bit. Mix, mix, mix a lot!






George ran.
What did he find?





No, no!
It is a big, BIG mess!
George is sad, sad, sad.






Kids help him do a big job.

They can help him a lot.

He is not sad!

Q BE A READING DETECTIVE



Dig Deeper



Use Clues to Analyze the Text
Use these pages to learn more about
Sequence of Events and Author's Word
Choice. Then read Curious George at
School again.

Sequence of Events

In Curious George at School, you read about what happens to George at school. Authors write what happens in a certain order. Think about what happens first, next, and last as you read. You can use a flow chart to show the order of important events in the story.

